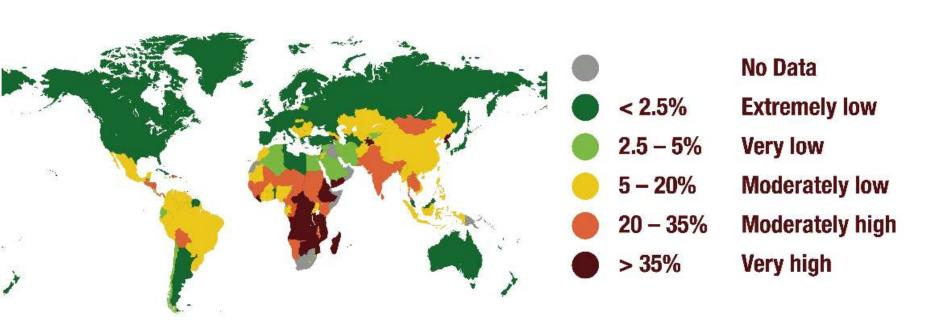


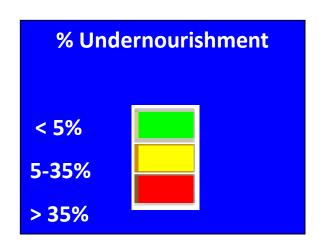


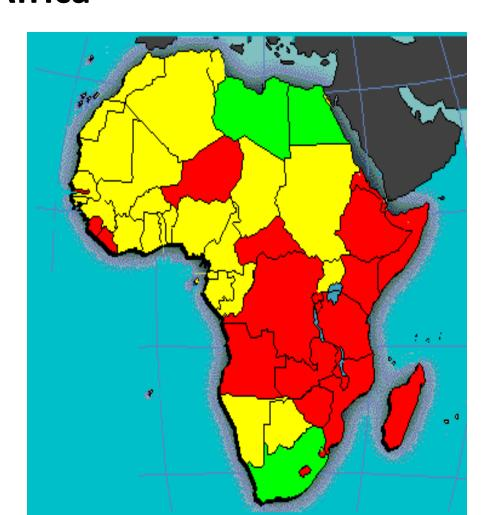
#### WE HAVE A PROBLEM





#### **Undernourishment in Africa**

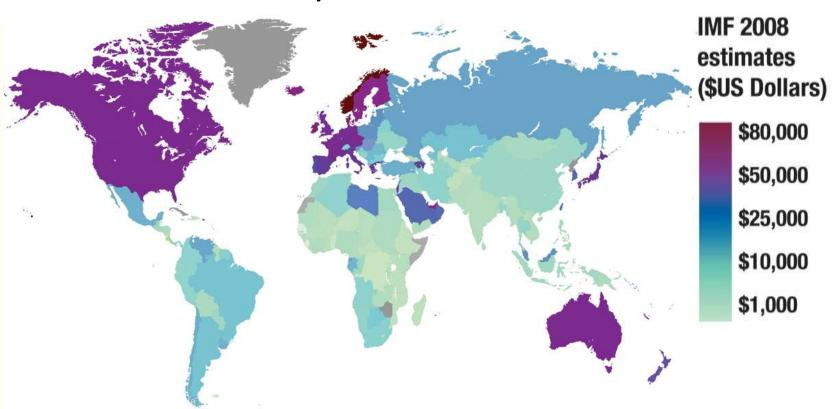






#### WE HAVE A PROBLEM

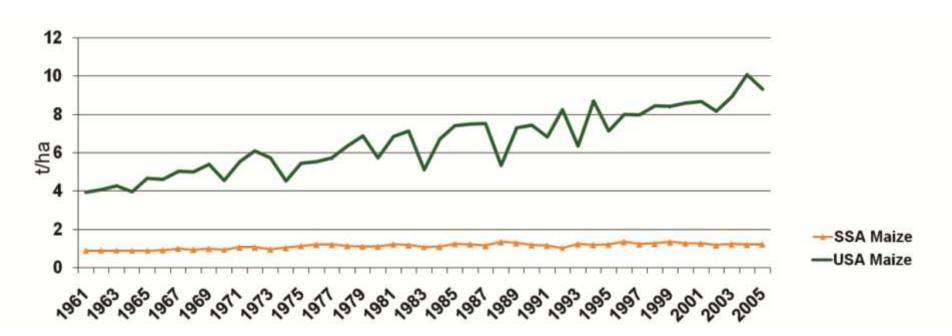
Africa's GDP is poor





#### WE HAVE A PROBLEM

 Sub Saharan Africa's maize yields are not increasing





#### **WHY HAVE WE FAILED?**

#### **Potential for sustainable development**

- Sub Saharan Africa has received \$2,000 billion of aid in last 50 years.
- Africa's GDP is often quoted as under 2.5% of the world's.
- This is the same as Mexico, one small nation.
- What are we doing wrong?



#### **BEAUTIFUL AFRICA**

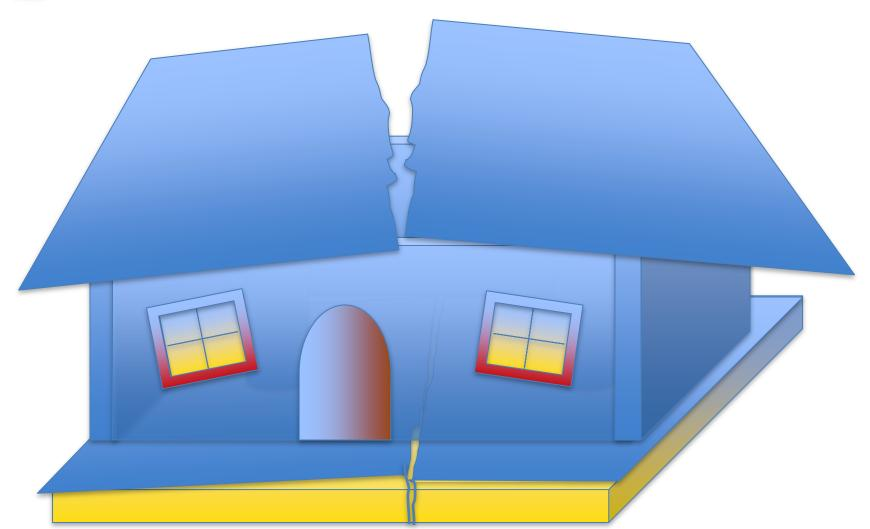
#### Potential for sustainable development

- Africa has 30% of the world's natural resources.
- Sub Saharan Africa has
  - good climate
  - good rainfall
  - fertile soils
  - many people to work





















#### APROBLEM WITH FARMING

- A farmer in Zimbabwe convicted of growing tobacco.
- 1 Corinthians 10:31.
- Lost his farm & was humbled.
- Moved to another farm which was in financial difficulty.
- Mechanical costs rising while yields were declining.
- Soil, water & seed being washed away.



#### GOD'S WAYS ARE BEST

- God is the best farmer.
  - We need to follow his ways by having the humility to acknowledge that he knows best, give up our agendas & follow Him wholeheartedly.
- Proverbs 3:5-6.







#### THE ANSWER

- Romans 1:20.
- God reveals
  - mulch cover on the surface
  - no ploughing in nature
  - no burning in nature

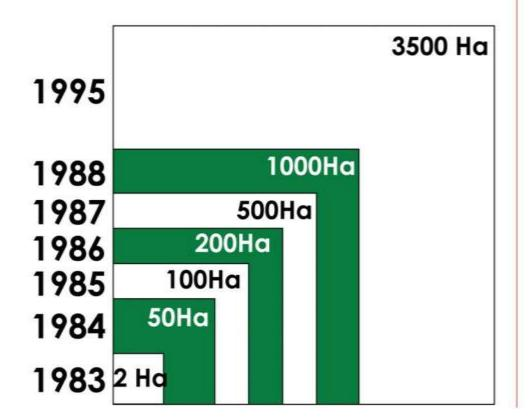


#### THE ANSWER





# Brian started with just two hectares under Zero Tillage in 1983



### The farm made a turnaround:

#### Farm average yields increased:

Maize 4.5 t/Ha → 9.5 t/Ha

Soyas 2 t/Ha → 3 t/Ha

Wheat 6 t/Ha → 8 t/Ha

Cotton 2.5 t/Ha  $\rightarrow$  3.5 t/Ha

#### Highest recorded field scale yields by 200l:

Maize 13.95 tonne/Ha Soyas 4.27 tonne/Ha Wheat 10.2 tonne/Ha


#### Costs decreased:

Land Prep 75 Litres/Ha → 15 Litres/Ha


Draught Power 2 HP/Ha → 2 Ha/HP





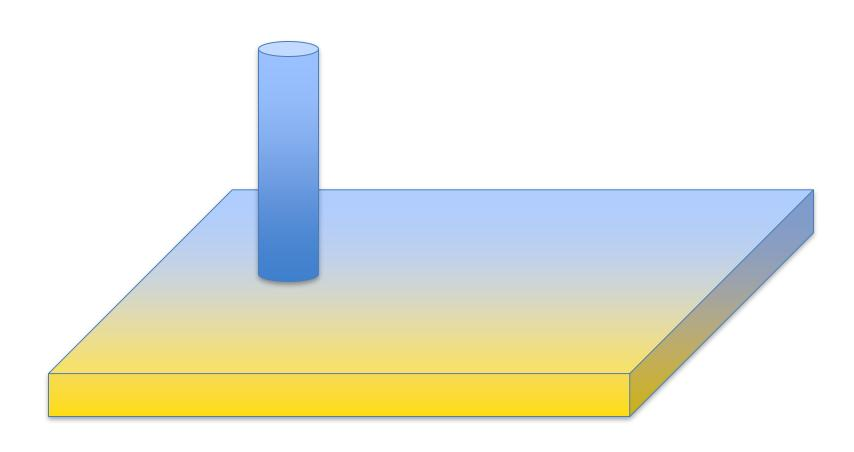








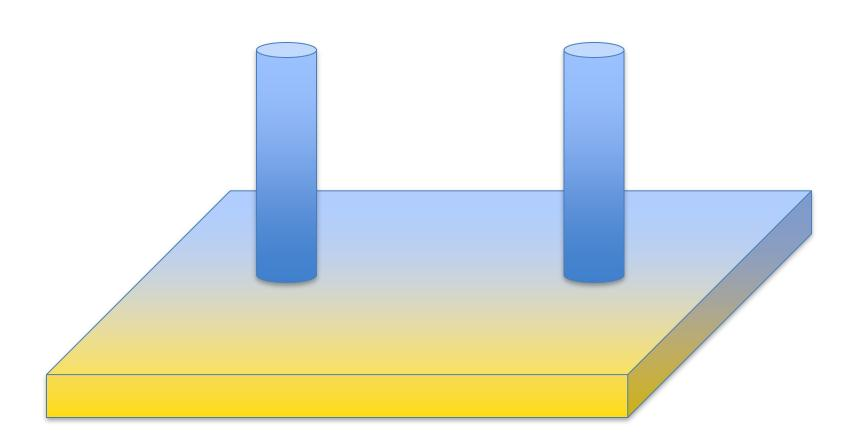


















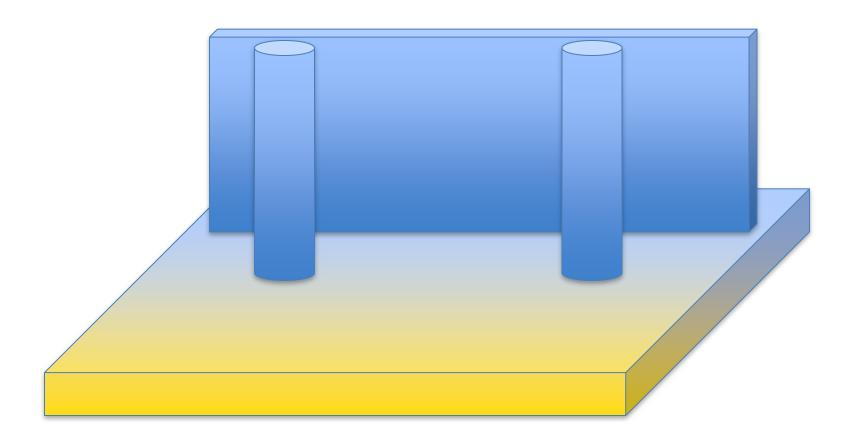




#### SAIAH 58

- Isaiah 58.
- Religious acts while we are still selfish & disunified will not affect God.
- God is interested in our hearts.
- A genuinely loving & unselfish heart will express itself in acts of kindness. Helping the poor is the height of unselfishness that God loves.
- This change of heart will bring the change we long for and is an important foundation for the rebuilding of Mozambique and Africa.





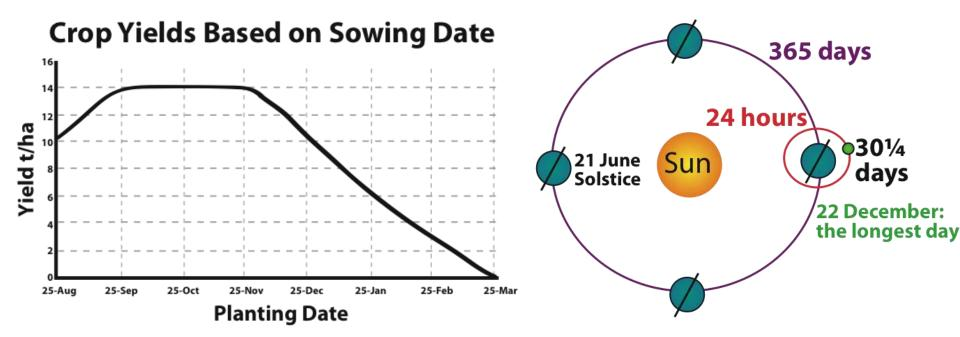




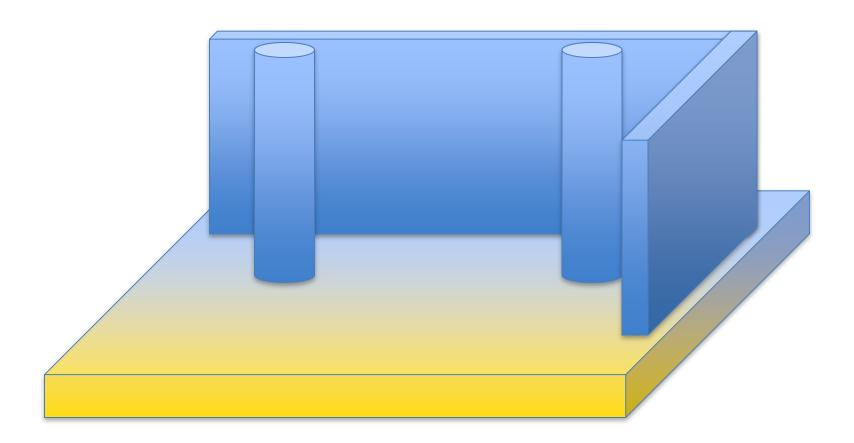


#### IMPLEMENTATION MANAGEMENT

On Time













#### AT STANDARD

- ☐ Genesis 1:31 God made the world beautifully & precisely.
- Psalm 139:14 People are fearfully and wonderfully made.
- Genesis 6:14-18 The instructions for the ark were very precise.
- 1 Kings 7:13-51 The temple was to be made with intricate beauty.
- Ezekiel 40-42 The temple in the millennial kingdom will be precisely measured.
- Proverbs 3:5-6 The key to high standards is to be wholehearted!
- Jer 29:11-13 Rev 3:15-16.





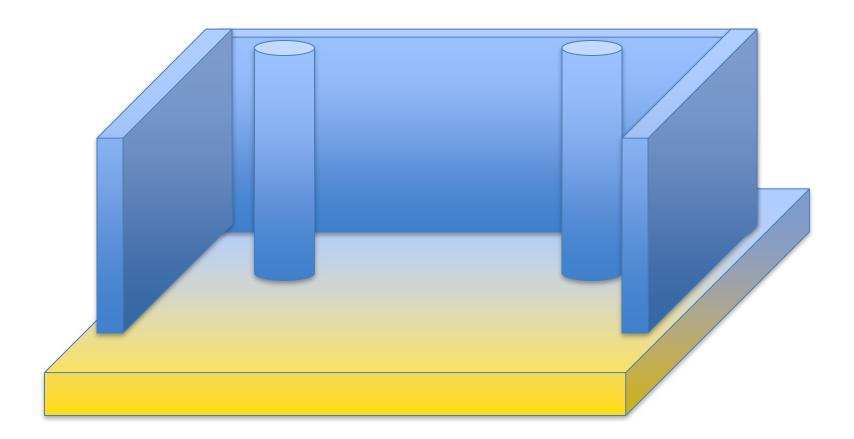






























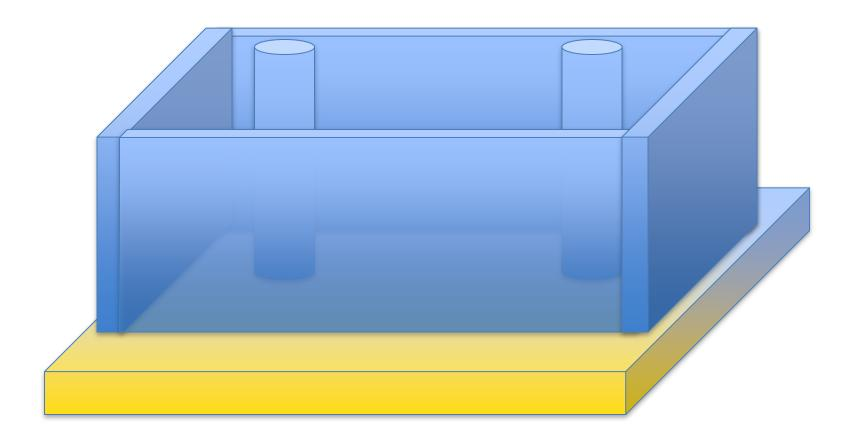


















#### **WITH JOY**

- When we are on time, doing things to a good standard and without wastage, hope begins to rise.
- Hope leads to joy.
- Joy is our strength (Nehemiah 8:10).
- This strength helps us to actually do our farming.

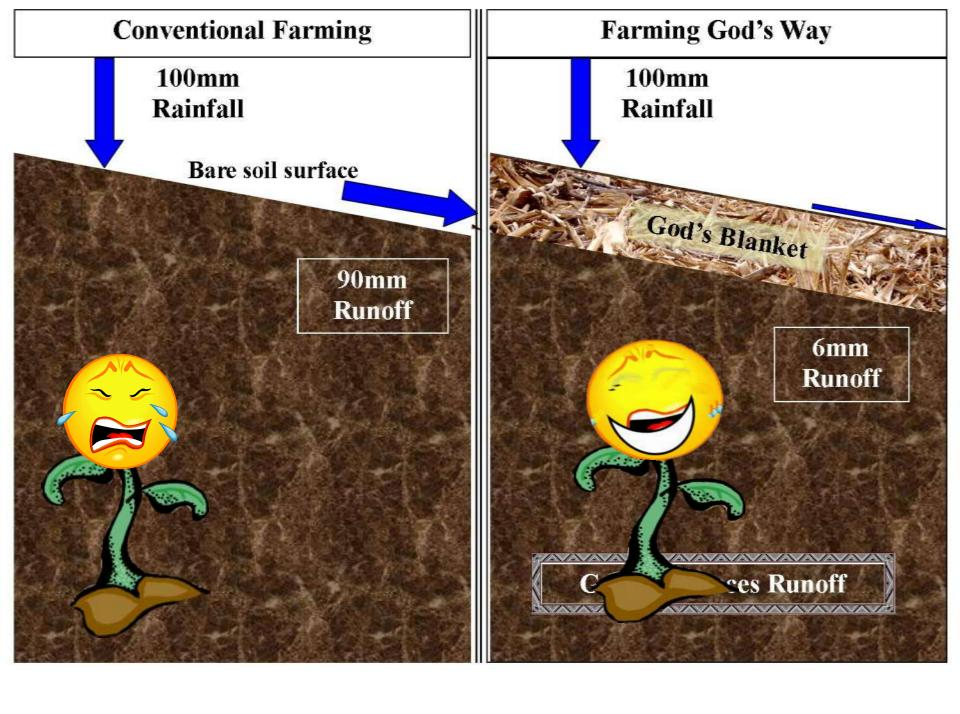


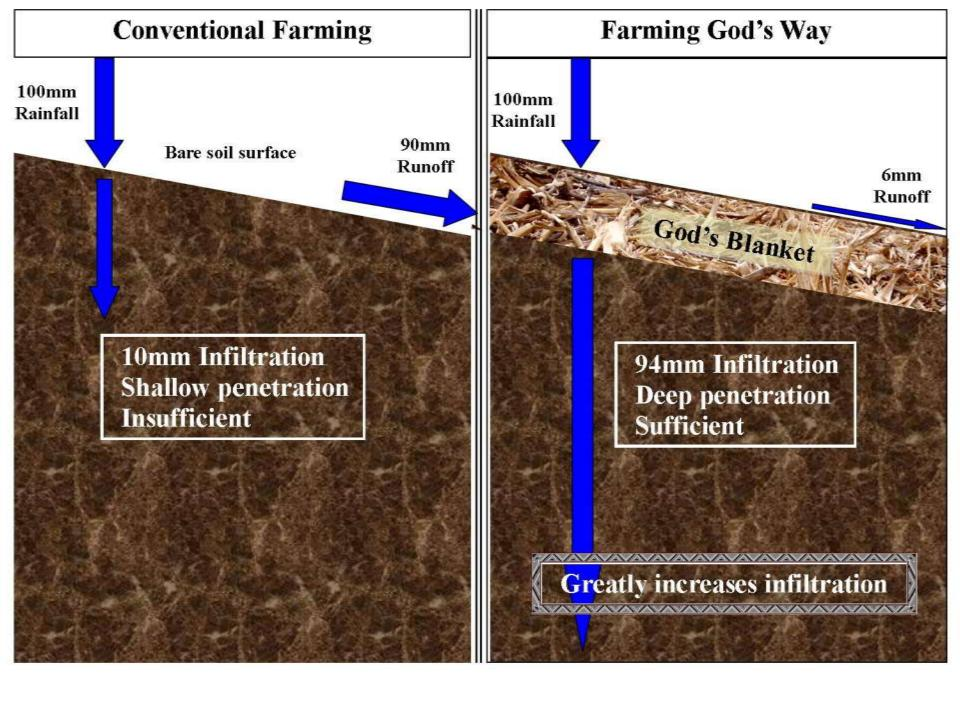


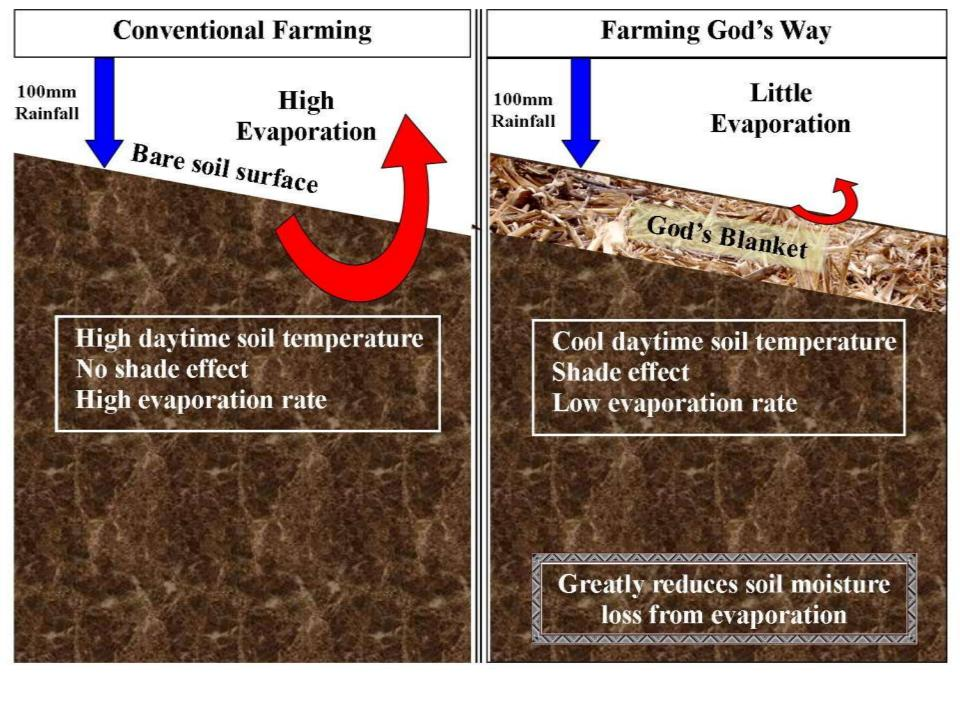


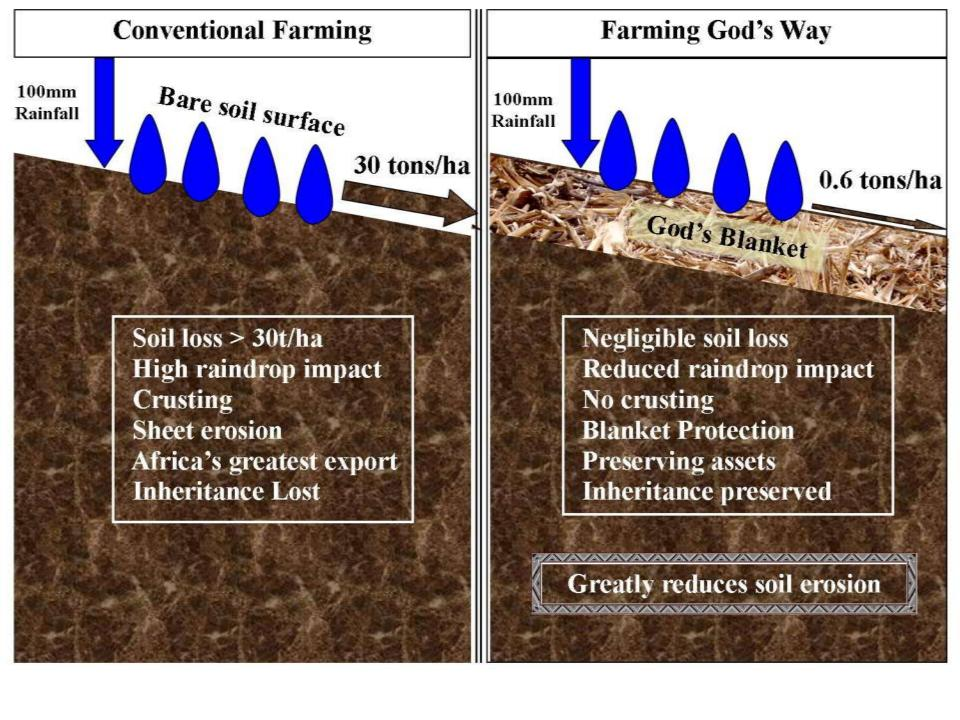


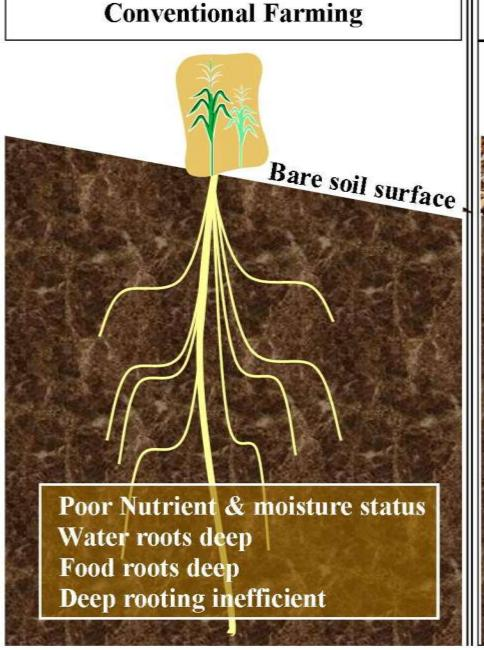














# Farming God's Way God's Blanket High Nutrient & moisture status Water roots shallower Food roots shallower Rooting is efficient & effective Improves root efficiencies

& uptake

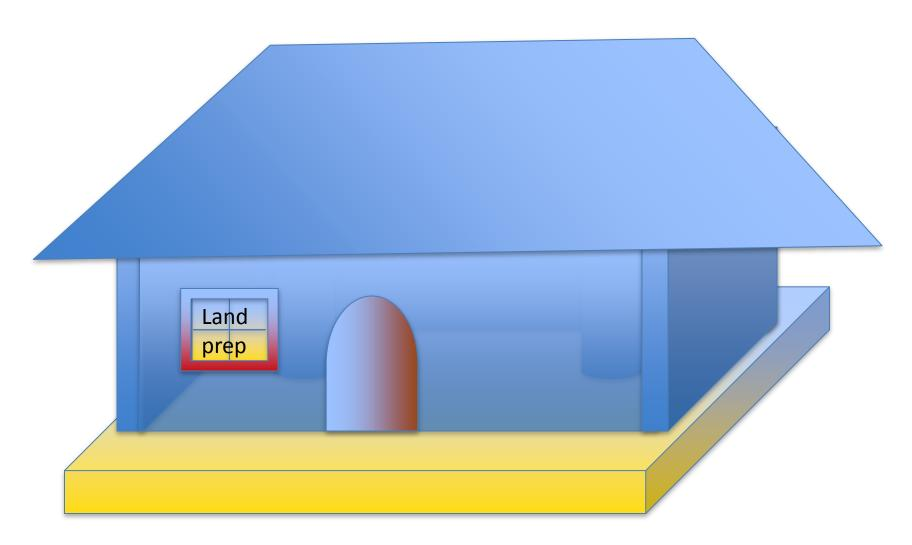













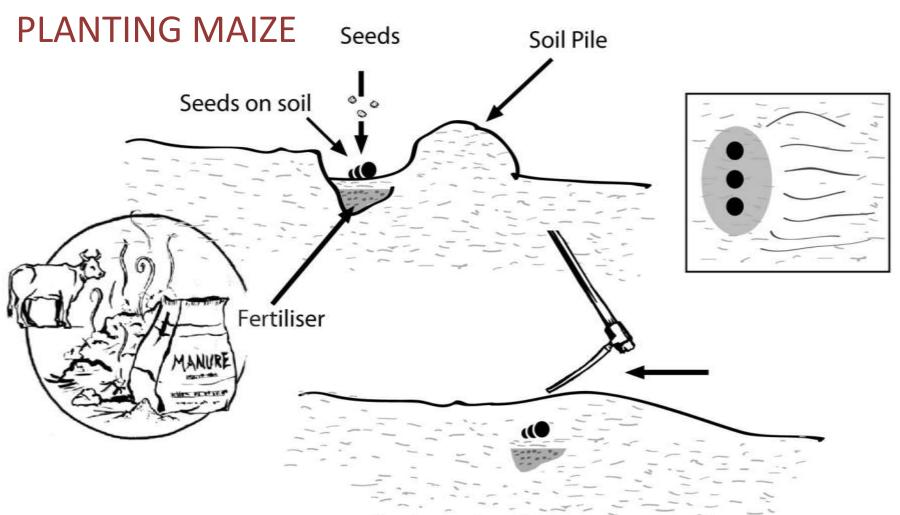




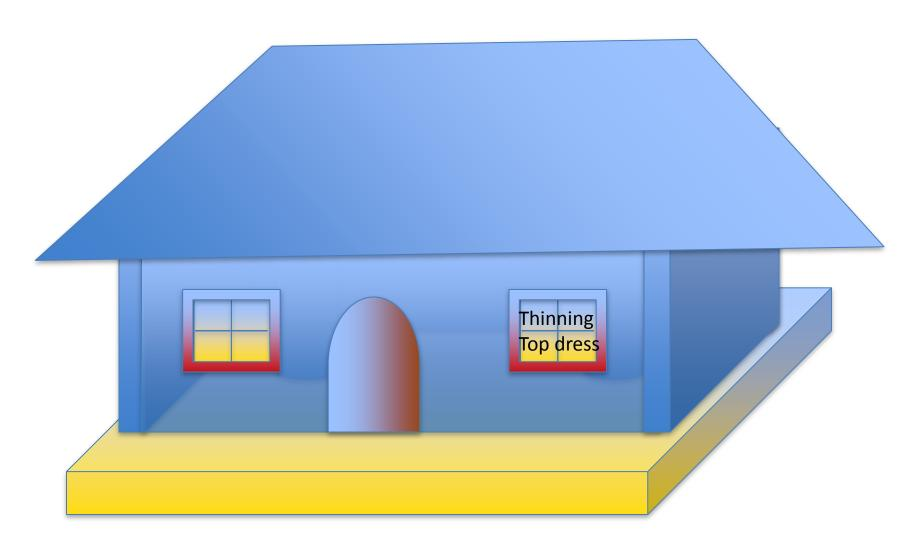




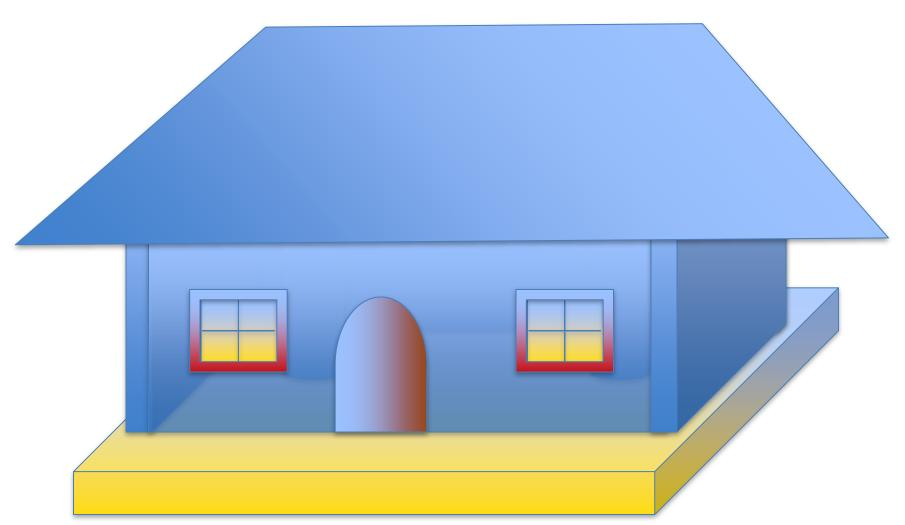














#### Partner with us

- Our support was down over the last 3 years
- 1. Australian Dollar
- 2. Australian government stopped paying us money while over seas
- 3. We under budgeted (especially for here in Australia)
- 4. Now have another child and one to fly back



#### Training centre

- Fencing costs \$4000 (unsure)
- Building training centre \$2000
- Bore hole and pump \$10000
- Accommodation buildings for the centre 9000 including furniture, toilets, kitchen and shower



### Ministry account

- Silva and Cascão (300 a month)
- Transport and tools (hoes and cord)
- Training courses
- Seed and fertilizer



with little (Matt 25:14-30) The Lord adds to faithfulness Pray for God's guidance every step of the way.

Remember that by carrying out all operations On Time, At Standard, Without Wastage and with Joy (Foundations for Farming Principles) you will be a superb manager and bring glory to God (1 Cor. 10:31)

- Ensure your fields are weed free and mulched after previous harvest and throughout winter.
- Each pack will be sufficient for a plot 39m x 8m. Do NOT do more than 2 plots to start with.
- This means that you can water your plots by hand in a dry period.
- Mark out your field in winter with permanent pegs.
- Dig planting stations for each plot Rows must run across the slope.

  Each pack produces enough food for six months. For one pack
- prepare a plot of 26 rows, which are 75cm apart. The in row spacing is 60cm, and with a row length of 16m, you will be digging 28 holes per row. You will therefore be digging 728 planting holes per pack. Ensure field is prepared and weed free by 25th October.
- Place lime (5 cup from Pack 1 by 1st November) and 1 x 350ml tin of compost if available.
- Place basal Fertilizer (8 cup from Pack 2 by 1st November).
- Cover lime and fertilizer leaving planting depth of 5cm by 1st November.
- Plant 3 seeds per hole (from pack 3), with 2 litres of water per station or first effective planting rain, by 25th November.
  Three weeks after emergence thin to 2 plants per planting station.
- Top dress (5 cup from Pack 4), immediately after thinning, 10cm from plant upside of plant and cover.
- After topdressing do first weeding. Continue weeding!
- Apply stalk borer treatment (28 days after first rain).
- Second topdressing (5 cup from pack 5) when first tassels' appear, 10cm from plant upside of plant and cover.
- Continue weeding.
- Harvest with joy and feed your family.
- Do final weeding and lay stalks down to provide next seasons mulch.
- Keep field weed free through winter.

#### This Pack Contains:

1 x 6kgs Lime (Pack 1), 1 x 8kgs Compound



